

Recessed downlight - Highly specular mirror reflector - direct wide distribution - IP 54

Housing made of sheet steel with cover ring made of diecast aluminium painted in RAL 9016 traffic white, with translucent diffuser made of safety glass, with driver wired ready for operation, aluminium heat sink for effective passive cooling. With mounting springs for installation without tools, suitable for ceiling thickness of 10mm-25mm. Housing colour traffic white RAL 9016; Direct wide-beam light distribution by means of high-gloss, unit-anodised reflector made of ultra-pure aluminium, with translucent cover made of safety glass. External driver with luminaire wired ready for operation. Electrical connection and connection of control cable using 5-pole connection terminal with plug-in contacts. With the Changy-SR VW accessory refurbishment ring, a ceiling cut-out of 230-300mm is possible.

## **CHARACTERISTICS**

Order number	36941356620
EAN number	4020863354108
Commodity code	94051190
Certification mark	IP 54, Protection class II, F, Indoor, CE
Impact resistance (IK rating)	IK02
Ambient temperatur	ta 25°C
Special properties	Ready for IoT
Warranty period	5 years

# **ELECTRICAL ENGINEERING**

Controller	Electronic driver DALI2 (1 pcs.)
System output	23W
Mains voltage	230V/50Hz
Circuit breakers (inrush current)	33 pieces/B10, 55 pieces/B16, 57 pieces/C10, 92 pieces/C16
Energy efficiency class/light source	D

#### LIGHTING TECHNOLOGY

LED, Colour rendering/Light colour
CRI ≥ 80 / 4000K
3SDCM
RG1
2513lm
50000h L80/B10 (Tq 25°C)
109lm/W
85°
23.3 / 23.3

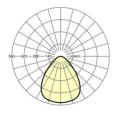
# **MECHANICS**

Housing colour	traffic white RAL 9016
Dimensions (LxWxH/DxH)	246mm x 117mm
Depth	113mm
Ceiling system	cut-out ceilings [AD], Panel ceiling [PD] (module 100/200)
Ceiling cut-out (LxW/D)	229mm
Installation depth	165mm [AD]
Weight (net)	1.28kg
Type of installation	Ceiling installation individual mounting

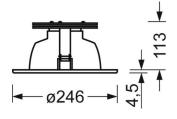
## **DEEP-LINK**


https://www.regiolux.de/en/article/36941356620





Reference ηLB Φ ↓/↑ UGR lat./long. LED 2500lm 840 100 % 100 % / 0 % 23.3 / 23.3









Dimensions		
Н	117 mm	Height
D	246 mm	Diameter
T	113 mm	Depth
DA	229 mm	Cutting dimension diameter
DS min	10 mm	Ceiling thickness minimum
DS max	25 mm	Ceiling thickness maximum
Et(AD)	165 mm	Ceiling distance minimum (cut-out ceiling)
KL	157 mm	Length luminaire head or box for ballasts
KB	67 mm	Width luminaire head or box for ballasts
KH	30 mm	Height luminaire head or box for ballasts

